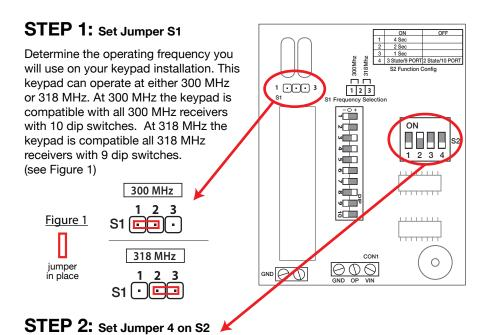




# DOLKWP300318 Dual Frequency 300/318 MHz Keypad





• 300 MHz (10 dip switches) - Jumper set to OFF (in the DOWN position)

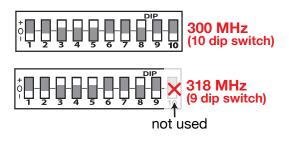


• 318 MHz (9 trinary dip switches) - Jumper set to ON (in the UP position)



## STEP 3: Set the DIP switches to match the Receiver

Set the DIP switches of the keypad to "+" for ON or CLOSE, and "-" for OFF or OPEN. Note: Do not use the center position.



## **STEP 4:** Programming the Master Code

- 1. Press \*
- 2. Enter the "Master Code" (default is 1234)
- 3. Press the ★ button
- 4. Enter 1 for change code
- 5. Enter 0 0 for "Master Code"
- 6. Enter the new "Master Code" (Must be 4 digits)
- 7. Press the ★ button. The multi-color status LED flashes Green 3 times meaning the code is accepted. If the multi-color status LED flashes 3 times Red, the steps need to be repeated.

## STEP 5: Programming the User Entry Code

- 1. Press \*
- 2. Enter the "Master Code" (default is 1234)
- 3. Press the ★ button
- 4. Enter 1 for change code
- 5. Enter **0 1** for the number of user code (eg. "03" for the third user code, etc).
- 6. Enter the new "User Enter Code" (Must be 4 digits)
- Press the ★ button. The multi-color status LED flashes Green 3 times meaning the code is accepted. If the multi-color status LED flashes 3 times Red, the steps need to be repeated.

## STEP 6: Deleting the programmed User Entry Code

- 1. Press \*
- 2. Enter the "Master Code" (default is 1234)
- 3. Press the \* button
- 4. Enter 2 for delete code
- 5. Enter 1 for the number of user code (eq. "03" for the third user code, etc).
- Press the ★ button. The multi-color status LED flashes Green 3 times meaning the code is accepted. If the multi-color status LED flashes 3 times Red, the steps need to be repeated.

## STEP 7: Activating the Keypad

- 1. Press \*
- 2. Enter your programmed usercode.

**NOTE:** 3 beeps indicates a wrong code. 5-6 beeps indicates low battery.

NOTE - Master code is used for is programming purposes ONLY. It will not open your gate/door.

#### **DOLKWP300318 OPERATION**

#### **Return to Default Settings**

- 1. Disconnect the power by removing the battery.
- 2. Press the 1, 4, and 7 keys simultaneously.
- 3. Re-connect the battery to power up the keypad.
- 4. Release the 1, 4, and 7 keys.

Note: The keypad is returned to the default "Master Code" 1234. And all User Entry Codes are deleted.

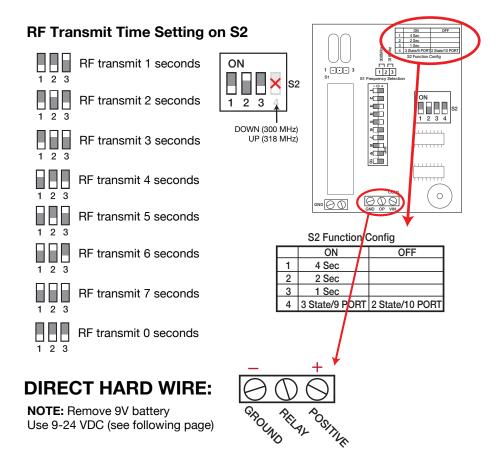
#### Multi-color status LED

ORANGE - Key depress

GREEN - Code was entered correctly and the keypad is transmitting

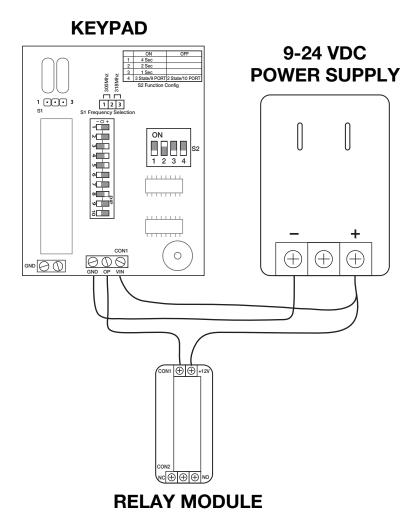
GREEN - Programming Mode

RED - (Flashing 3 times) Error was made in either programming mode or in code entry.



### **TO ADD RELAY OPTIONS:**

\*Relay and power supply NOT INCLUDED.



#### **WARRANTY:**

The warranty period of Transmitter Solutions keypads is twenty-four (24) months. This warranty shall begin on the date the keypad is manufactured. During the warranty period, the product will be repaired or replaced (at the sole discretion of Transmitter Solutions) if the product does not operate correctly due to a defective component. This warranty does not extend to (a) the keypad case, which can be damaged by conditions outside the control of Transmitter Solutions, or (b) battery life of the keypad. This warranty is further limited by the following disclaimer of warranty and liability:

EXCEPT AS SET FORTH ABOVE. TRANSMITTER SOLUTIONS MAKES NO WARRANTIES REGARDING THE GOODS, EXPRESS OR IMPLIED, INCLUDING WARRANTY OF MERCHANTABILITY OR WARRANTY OF FITNESS FOR A PARTICULAR PURPOSE. BUYER MAKES NO RELIANCE ON ANY REPRESENTATION OF TRANSMITTER SOLUTIONS, EXPRESS OR IMPLIED. WITH REGARD TO THE GOODS AND ACCEPTS THEM "AS-IS/WHERE-IS". TRANSMITTER SOLUTIONS SELLS THE GOODS TO BUYER ON CONDITION THAT TRANSMITTER SOLUTIONS WILL HAVE NO LIABILITY OF ANY KIND AS A RESULT OF THE SALE. BUYER AGREES THAT TRANSMITTER SOLUTIONS SHALL HAVE NO LIABILITY FOR DAMAGES OF ANY KIND. WHETHER DIRECT. INCIDENTAL OR CONSEQUENTIAL DAMAGES. INCLUDING INJURIES TO PERSONS OR PROPERTY, TO BUYER, ITS EMPLOYEES OR AGENTS, AS A RESULT OF THE SALE. BUYER ALSO AGREES TO HOLD TRANSMITTER. SOLUTIONS HARMLESS FROM ANY CLAIMS BUYER, OR ANY THIRD PARTY, MAY HAVE AS A RESULT OF BUYER'S USE OR DISPOSAL OF THE GOODS. BUYER HAS READ THIS DISCLAIMER AND AGREES WITH ITS TERMS IN CONSIDERATION OF RECEIVING THE GOODS.

